Wood & Wire Systems Kitchen Organization












A Complete Solution

Knape & Vogt Wood & Wire Organization Systems add a sought-after level of functionality to today's kitchen, maximizing cabinet organization and making the most of under-counter space.

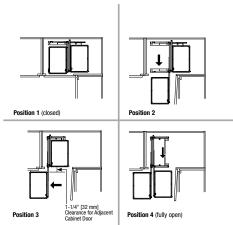
These units mount easily into base cabinets of all sizes to meet a wide range of kitchen storage needs. Gliding effortlessly on durable KV slides, they offer maximum accessibility to cabinet contents while minimizing bending and reaching into under-counter spaces.

Baltic birch platforms paired with heavy-gauge wire frames finished in offer a fresh, clean look that complements any kitchen décor.

Beautifully designed, engineered to last and backed by world-class quality and service, KV Wood & Wire Systems are the complete kitchen solution.

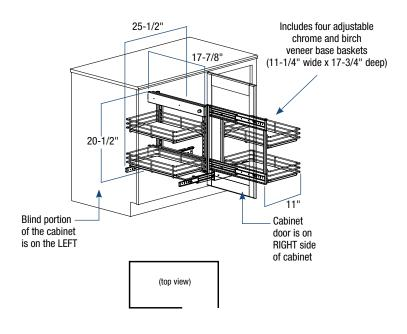


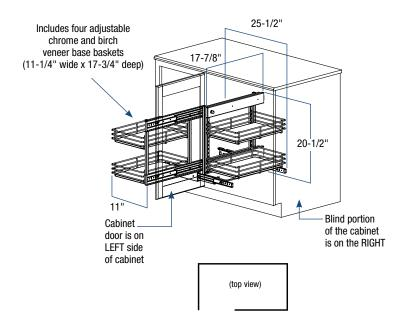




Slide-Out Base Blind Corner Unit

- Chrome finish
- Provides easy access to hard-to-reach blind corners
- Opens by manually pulling each half of the unit out of cabinet in three easy steps
- Heavy-duty precision ball-bearing slides
- Unit can install left or right





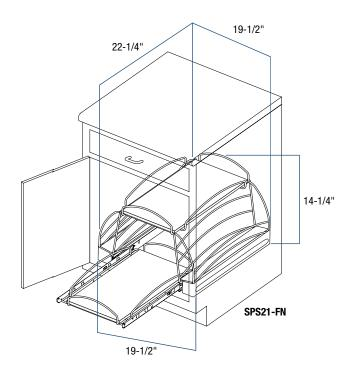






Pot & Pan Caddy

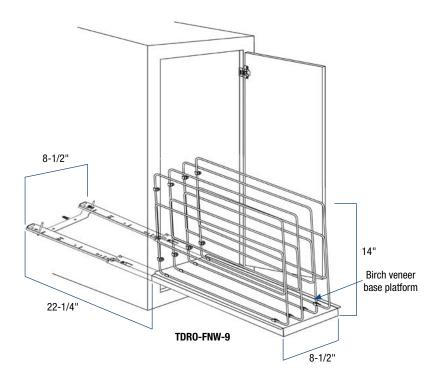
- Two separate pull-out sections provide flexible pot and pan storage and access
- Pre-finished Birch veneer platforms with contoured skirting and heavy-gauge wire fencing
- Easy installation with only four screws





Wood & Wire Tray Divider Roll-Outs

- Heavy gauge wire frames
- Birch veneer base platform
- Slides out on heavy-duty, full-extension ball-bearing slides





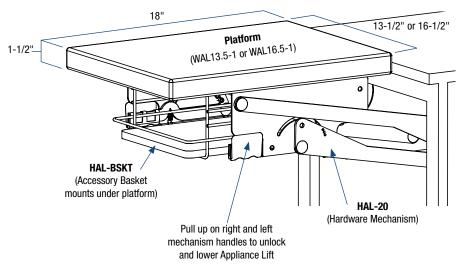
*Do not use appliances directly on lift

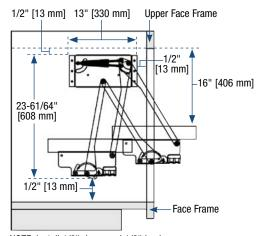




Appliance Lift

- Kitchen appliances raise effortlessly with a gas cylinder assist and then lock securely into place
- Use Appliance Lift to assist in the raising and lowering of unit
- · Can be outfitted with a custom block platform or a quality KV pre-made maple wood platform
- Lift can be positioned at two different levels: flush with counter or 2" below counter





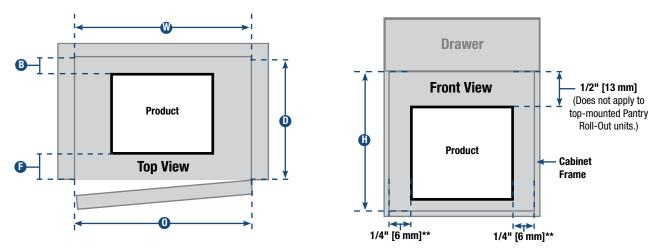
NOTE: Install 1/2" down and 1/2" back from Upper Face Frame (as shown)

Product Dimensions

Charle #	Sliding Assembly Width	Assembled Product Dimensions			Finish	Units per	Wainhaman Oantan
Stock #		Height	Width	Depth	— Finish	Carton	Weight per Carton
SLIDE-OUT BASE BL	LIND CORNER UNITS						
BCUS-LR-15-CH	11" [280 mm]	20-1/2" [521 mm]	25-1/2" [648 mm]	17-7/8" [455 mm]	Chrome/Wood	1	63.9 lbs. [29 kg.]

		Assembled Product Dimensions						
Stock #	Sliding Assembly				Finish	Units per	Weight per Carton	
	Width	Width	Height	Depth	[Wire/Platform]	Carton	Weight per ourton	
POT & PAN CADDY								
SPS21-FN	19-1/2" [495 mm]	19-1/2" [495 mm]	14-1/4" [362 mm]	22-1/4" [565 mm]	Frosted Nickel*/Birch	1	32.6 lbs. [14.8 kg.]	
SPS27-FN	25-1/2" [648 mm]	25-1/2" [648 mm]	14-1/4" [362 mm]	22-1/4" [565 mm]	Frosted Nickel*/Birch	1	33.8 lbs. [15.3 kg.]	
WOOD & WIRE TRAY DIVIDER ROLL-OUTS								
TDRO-FNW-6	5-1/2" [140 mm]	5-1/2" [140 mm]	14" [356 mm]	22-1/4" [565 mm]	Frosted Nickel*/Birch	1	11.5 lbs. [5.2 kg.]	
TDRO-FNW-9	8-1/2" [216 mm	8-1/2" [216 mm]	14" [356 mm]	22-1/4" [565 mm]	Frosted Nickel*/Birch	1	13.9 lbs. [6.3 kg.]	

Stock #	Description	Width	Height	Depth	Finish	Units per Carton	Weight per Carton	
APPLIANCE LIFT PARTS								
HAL-20	Hardware Mechanism (left and right arm)	Platform Surface + 2-1/2" [64 mm]	23-61/64" [608 mm]	Maximum of 13" [330 mm] or Platform Depth	Platinum	1	13.7 lbs. [6.2 kg.]	
WAL13.5-1	13-1/2" Maple Block Platform	13-1/2" [343 mm]	1-1/2" [38 mm]	18" [457 mm]	Maple	1	9.9 lbs. [4.5 kg.]	
WAL16.5-1	16-1/2" Maple Block Platform	16-1/2" [419 mm]	1-1/2" [38 mm]	18" [457 mm]	Maple	1	12.3 lbs. [5.6 kg.]	
HAL-BSKT	Accessory Basket	9-7/8" [251 mm]	4-7/8" [124 mm]	12-7/8" [327 mm]	Black/Birch	1	4.2 lbs. [1.9 kg.]	



^{**} Slide-out Base Blind Corner Units and Base Cabinet Organizers require 1/2" side clearance on one side, not both.

Cabinet Dimensions

A	Min. Cabinet Opening	Minimum Interior Cabin		net Dimensions	Minimum Cabinet Clearances				
Stock #	Width 🕕	Width 🕕	Height 🕕	Depth 🕕	Front 🕞	Back 🕕			
Slide-Out Base Blind Corner Units									
BCUS-LR-15-CH	15" [381 mm]	26-11/16" [678 mm]	20-1/4" [514 mm]	22-11/16" [576 mm]	1/4" [6 mm]	1/4" [6 mm]			
Pot & Pan Caddy									
SPS21-FN	20" [508 mm]	20" [508 mm]	14-3/4" [375 mm]	22-3/4" [578 mm]	1/4" [6 mm]	1/4" [6 mm]			
SPS27-FN	26" [660 mm]	26" [660 mm]	14-3/4" [375 mm]	22-3/4" [578 mm]	1/4" [6 mm]	1/4" [6 mm]			
Wood & Wire Tray Divider Roll-Outs									
TDRO-FNW-6	6" [152 mm]	6" [152 mm]	14-1/2" [368 mm]	22-3/4" [578 mm]	1/4" [6 mm]	1/4" [6 mm]			
TDRO-FNW-9	9" [229 mm]	9" [229 mm]	14-1/2" [368 mm]	22-3/4" [578 mm]	1/4" [6 mm]	1/4" [6 mm]			
Appliance Lift									
HAL-20	Platform Width + 1" [25 mm]	Platform Width + 2-1/2" [64 mm]	25" [634 mm]	Minimum of 16-1/2" [419 mm] OR platform depth	1/2" [13 mm]	1/2" [13 mm]			

^{*} Minimum Cabinet Opening Width AND Minimum Cabinet Interior Width equals total width of completely assembled unit with all baskets applied, plus 1/2" clearance per side (1" total clearance for center-mounted units, 1/2" side clearance for side-mounted units). Dimensions shown are recommended minimum cabinet dimensions and clearances.



2700 Oak Industrial Dr. NE Grand Rapids, MI 49505-6026 USA Tel: 1.800.253.1561 | 616.459.3311 Fax: 877.636.3290 www.kv.com