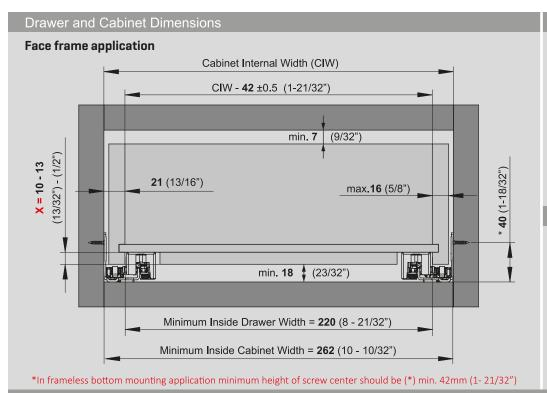
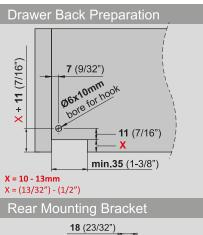
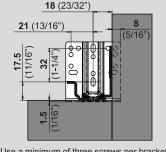
American Type Full Extension Slide Manual



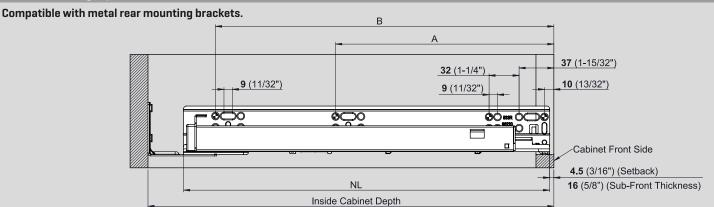




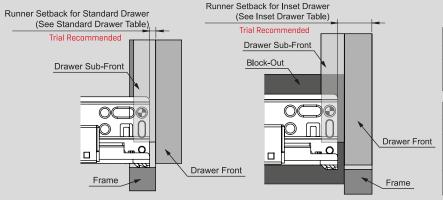


Note: Use a minimum of three screws per bracket.

Slide Mounting Specifications



Drawer Length	Inside cabinet o		Slide Length (NL)	Screw locations for frameless cabinets						
	Max	Min	, ,	Α	В					
229 (9")	310 (12-7/32")	270 (10-5/8")	261 (10-9/32")	133 (5-7/32")	229 (9")					
305 (12")	368 (14-1/2")	328 (12-29/32")	319 (12-9/16")	165 (6-1/2")	261 (10-9/32")					
381 (15")	444 (17-1/2")	404 (15-29/32")	395 (15-9/16")	165 (6-1/2")	357 (14-1/16")					
457 (18")	520 (20-1/2")	480 (18-29/32")	471 (18-17/32")	261 (10-9/32")	453 (17-27/32")					
533 (21")	597 (23-1/2")	557 (21-15/16")	548 (21-9/16")	261 (10-9/32")	517 (20-3/8")					



Runner Setback (Standard Drawer)											
		Setback									
Sub-Front	13 (1/2")	1.5 (1/16")									
Thickness	16 (5/8")	4.5 (3/16")									
THICKHESS	19 (3/4")	7.5 (5/16")									

Runner Setback (Inset Drawer)											
		Setback									
0.1.5.	13 (1/2")	17.5 (11/16")	20.5 (13/16")	23.5 (15/16")							
Sub-Front Thickness	16 (5/8")	20.5 (13/16")	23.5 (15/16")	26.5 (1-1/32")							
	19 (3/4")	23.5 (15/16")	26.5 (1-1/32")	29.5 (1-5/32")							
		16 (5/8") 19 (3/4") 22 (7/8")									
	Drawer Front Thickness										

Mi	lime	ter t	o inc	ch Co	onve	rsat	ion	Char	t																						
1	1.5	2	3	4	5	5.5	6	7	8	9	9.5	10	11	12	13	13.5	14	15	16	17	17.5	18	19	20	20.5	21	22	23	24	24.5	25.4
1/32	1/16	3/32	1/8	5/32	3/16	7/32	1/4	9/32	5/16	11/32	3/8	13/32	7/16	15/32	1/2	17/32	9/16	19/32	5/8	21/32	11/16	23/32	3/4	25/32	13/16	27/32	7/8	29/32	15/16	31/32	1



